Northeast Georgia, BSA
PO Box 399
Jefferson, GA 30549

Place Postage Here

Cherokee District
Fall Family Campout
"CSI: Cub Scout Investigations"

October 14 to October 16

Camp Rainey Mountain

Join us for a weekend of fun, games, contests, activities and crafts for the whole Family



Family Camping is for Tiger Cubs, Cub Scouts, and Webelos Scouts and their families. It is an excellent opportunity for the entire family to enjoy the fun and adventure that Scouting offers. There will be a wide variety of activities for your family at Camp.

PROGRAM

Fall Family Camp promises to be a fantastically fun filled weekend of games and activities for the entire family. Bring Mom, Dad, and brothers and sisters out to enjoy a beautiful weekend of Camping and games at Camp Rainey Mountain. A wide variety of different activities for your family will be offered. On Friday night, at check-in, you will receive a detailed schedule of activities planned for the weekend. Some of the activities will be:

Archery	Crafts	BB Guns	Campfire
Nature Lore	Fishing*	Scavenger Hunt	Geo-Caching**

*You must provide your own fishing pole and tackle
** Each Pack must provide their own GPS device

Fall Family Camping Schedule:

Friday, October 14, 2011
5:00pm-9:00pm Check-In
9:00-9:30 Adult Leader Cracker Barrel
10:00pm Taps/Lights Out

Saturday, October 15, 2011
8:00am Wake-up
8:30-9:30 Breakfast
9:45-10:00 Opening Ceremony
10:00am-12:00n Activities
12:00n-2pm Lunch
2:00-4:30 Resume Activities
4:30-5:00 Costume Contest
5:00-7:00 Dinner
7:30-8:30 Campfire
10:00pm Taps/Lights Out

Sunday, October 16, 2011
8:00am Wake-Up
8:30-9:30 Breakfast
9:30-10:00 Chapel Service
10:00am Clean-up/Check Out

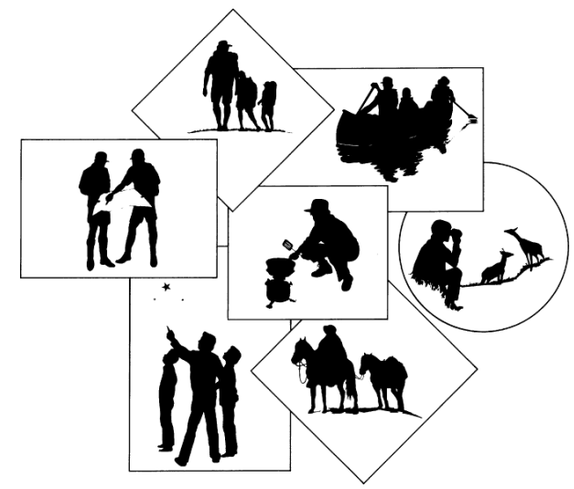

All vehicles must remain in the camp parking lot. Upon arrival (until 11 a.m. on Saturday), vehicles will be allowed to drive into campsites to unload gear. Cars must then be returned to the camp parking lot. Only one vehicle will be allowed in a campsite at a time. If several families are camping together, this will decrease the time you must wait to unload.

Summer Camp Tents WILL NOT BE AVAILABLE and you should come prepared to provide your own shelter.

All meals are on your own. Campfire rings are located in each group campsite. Please **do not make new Campfire Rings**. Adults may use personal camp stoves for cooking - BSA policy on the use of fuels must be followed.

Items to Bring with you to the Cherokee Fall Family Camping Weekend

Comfortable Camping Clothing	Sleeping bag or Blankets	Charcoal/ Propane Cooking Stove/Grill	Saturday Breakfast
Close-Toed Shoes	Tent and Equipment	Fuel for Stove/Grill (Charcoal/ Propane)	Saturday Lunch
Uniform	Toiletries	All Cooking Gear	Saturday Dinner
Rain Gear	Sun-Block	Friday night snack	Sunday Breakfast
Jacket/Sweater	Flashlight/Battery Lantern		Games
Pillow	Insect Repellent		Fishing Pole*

Please Bring Enough Food for the ENTIRE Weekends Meals

THESE ITEMS ARE PROHIBITED FROM CAMP

Alcoholic Beverages	Firearms/Including BB Guns	Sling Shots	LIQUID FUELS
Archery Equipment	Sheath Knives	Fireworks	PETS

Helpful Camping Hints

Tents

If you use a plastic tarp under your tent, make sure you fold all the edges under the tent. That prevents any rain from catching in the edges and running under your tent.

Don't store food in your tent. It attracts all kinds of unwelcome pests.

Never use fire in tents.

Hanging a similar sized plastic tarp over your tent can act as both shade and extra rain protection.

When you get home, put your tent up and allow it to dry and air out before packing it away till the next time. This helps prevent mildew and musty odors.

NEVER USE CAMPSTOVES OR COMBUSTION HEATERS IN TENTS! This dangerous practice could be fatal!

Cooking

If the ground is wet, laying some aluminum foil on the ground before you lay your burning materials makes fire starting a lot easier.

Dutch oven cooking is great! However, if you've never done it before, an event with a planned schedule may not be the best time to try it out for the first time. You can't always depend on cook times.

Don't make the mistake of thinking that camping means you have to eat foods you'd never eat otherwise.
Plan your meals around foods that are familiar, uncomplicated, and enjoyable.

It's best not to plan a big cooking production for breakfast and lunch at events with day schedules, especially if your cooking crew is inexperienced. Keep your menus simple, easy to prepare and clean up, leaving you plenty of time to get to flag ceremonies, games, and other activities.

Avoid candy and sugary snacks and drinks. They are empty calories and promote dehydration.
Snacks like fresh or dried fruit, pop tarts, sandwich crackers, and fish crackers all work well. Water is the best thing to drink from a health standpoint, and it's cheap!

Always be aware of food allergies and special dietary needs of the members of your unit.

Personal Tips

Don't stay up all night! Don't let the kids stay up all night! Camping is more fun if you're well rested.

Use that personal water bottle! Don't just carry it.. drink it!

Use that flashlight! There is nothing cool about going home with a sprained ankle or other injury.

Look at weather predictions and plan your clothing for the weather, but always bring some cool weather and rain gear –weather men have been known to be wrong.

Camping is a great activity! If you are prepared fairly well, take care of simple personal acts like eating well, resting, and drinking plenty of water, and participate in the event activities, your Family Camping experience can be a blast!

Registration Instructions

Completely fill out the registration form to the right, detach and return to the Jefferson Scout Service Center:

Mail to: **Attn:Cherokee Fall Family**
Northeast Georgia Council, BSA
PO Box 399
Jefferson, GA 30549

(must be post-marked by the date listed for that fee).

Or Fax to: **(706) 693-4849**
Attn: Cherokee Fall Family

For Online Registration visit:
http://cherokee.kintera.org/fallfam2011

Do Not Mail Forms in After 10/10/11 Fax or Hand Deliver

To be processed, registration form must be accompanied by appropriate fees (make checks payable to Northeast Georgia Council)

Directions:

Camp Rainey Mountain is 4.2 miles east of Clayton, Georgia on Highway 76. Turn left at the granite sign on the left side of the road marking the entrance to Camp Rainey Mountain. Follow the road approximately 1 mile until it dead ends into the camp's parking lot.

1494 Rainey Mountain Road,
Clayton, GA 30525

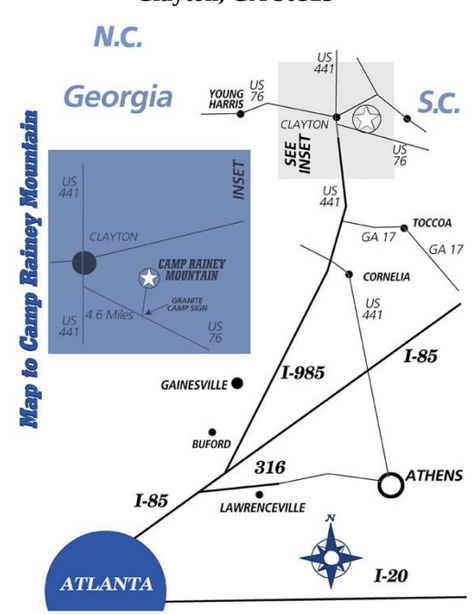

Cherokee District
Fall Family Campout registration
October 14-October 16, 2011

Or Register Online at:
http://cherokee.kintera.org/fallfam2011

Name of Scout: _____
(First) (Last)

Name of Parent: _____
(First) (Last)

Our Pack Number is: _____
We are bringing:

No. of Scouts attending in Family _____

No. of Adults attending in Family _____

No. of Non Scout youth attending _____

Total Number Attending: _____

Please enclose a list of names of those attending

Fall Family Camping Registration Fees

	Price/Family	
Early Bird Fee:		
On or before 9/23/11	$28.00	$_____
Regular Registration:		
9/23/11 to 10/14/11	$33.00	$_____
On Site:		
On or after 10/14/11	$38.00	$_____

Family Camping Fee Includes
1 participation patch per family

# of Extra Patches: _____ x $4 $_____

TOTAL AMOUNT ENCLOSED: $_____

Please make checks payable to:
Northeast Georgia Council, BSA

To Pay by Credit Card:
Circle Card Type:

Visa MasterCard Discover

Card Number _____-_____-_____-_____

Expiration Date _____/_____

Security Code_____-_____-_____

Signature: _____

For more Information Please Contact:

Greg Schultz at
706 224-3087
Or gschultz@bsamail.org

Acct#:1-6801-360-20
Jeff: 6AC3
Law: AC3